Capital Stars
(Investment Adviser) Advise that matters

SEBI Registration Number: INA000001647

WEEKLY DERIVATIVE REPORT

14TH MAR-18TH MAR 2017

REGISTERED OFFICE

CapitalStars Financial Research Private Limited

Plot No.12, Scheme No. 78, Part-II,

Vijay Nagar, INDORE – 452010 M. P.

Branch - 1 +91 731 6790000

Branch - 2 +91 731 6669900

Email: - backoffice@capitalstars.in

WEEKLY SECTORIAL INDEX INDICES SPEAKS

SYMBOL	OPEN	HIGH	LOW	CLOSE	OI	CHANGE IN OI	CHANGE IN OI (%)
CNX NIFTY	8935.00	8988.90	8872.70	8958.70	23349375	-249960	-10.43
BANKNIFTY	20625.75	20933.40	20494.60	20797.80	2146360	1813350	8.42
CNX IT	10840.00	10848.00	10685.00	10770.00	46550	9000	23.97

WEEKLY FII'S STATISTICS

DETAILS	BUY AMOUNT	SELL AMOUNT	NET AMOUNT
INDEX FUTURE	7699.83	8380.10	**-690.27**
INDEX OPTIONS	153856.17	159773.51	**+5917.34**
STOCK FUTURES	30086.92	34695.41	**+4608.49**
STOCK OPTIONS	17378.96	17518.54	**-139.58**

WEEKLY TOP GAINERS

COMPANY	LTP	P.CLOSE	CHANG (%)	NET CAHNGE	OI	P.OI	OI CHANG (%)
BOSCH	22727.1	21281.7	6.79	1445.4	89100	89875	-0.86
HDIL	72.25	68.65	5.24	3.6	26560000	29128000	-8.82
BAJAJFIN	1098.4	1052.2	4.39	46.2	4219000	4446500	-5.12
SHRIRAMTRANS	961.25	925	3.92	36.25	3010800	3523800	-14.56
YESBANK	1485.55	1441	3.09	44.55	8388800	7578200	10.70

WEEKLY TOP LOSERS

COMPANY	LTP	P.CLOSE	CHANG (%)	NET CAHNGE	OI	P.OI	OI CHANG (%)
HINDZINC	285.2	310.05	-8.01	-24.85	12960800	12270600	5.62
VEDL	249.75	268.8	-7.09	-19.05	45241000	38010000	19.02
IDEA	104.75	111.15	-5.76	-6.4	82943000	86366000	-3.96
NMDC	136.35	144.35	-5.54	-8	21216000	18444000	15.03
COAL INDIA	298.05	304.55	-2.13	-6.5	26560000	29128000	-8.82

Investment & trading in securities market is always subjected to market risks, past performance is not a guarantee of future performance.

WEEKLY NIFTY FUTURE SPEAKS

NIFTY FUTURE ended at a level of 8958 level after making a low of 8907.65 and a high of 9002.90 this week. For this week NIFTY FUTURE is having the resistance of 9005 and above this level next resistance of 9051 and in down side having the support of 8909 and next support of 8861

PIVOT LEVELS:

S3	S2	S1	PIVOT	R1	R2	R3
8765	**8861**	**8909**	**8956**	**9005**	**9051**	**9146**

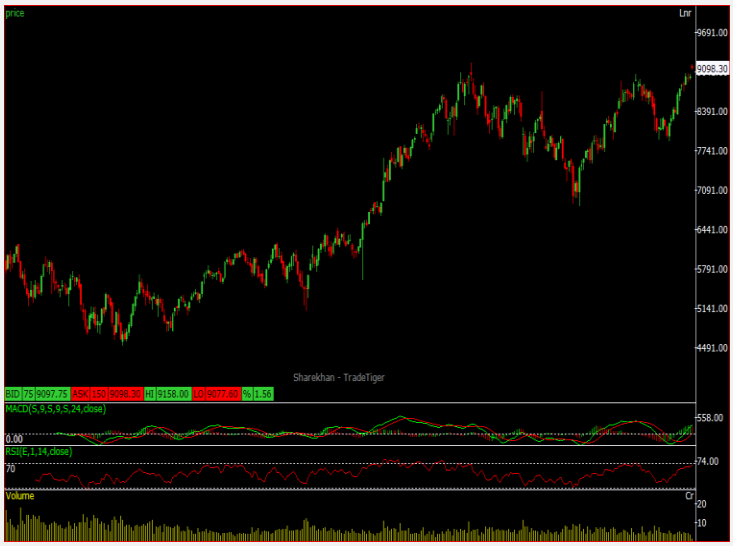

STRATEGY: BULLISH BUY ON DIPS

WEEKLY BANK NIFTY SPEAKS

Bank nifty future ended at a level of 20797 levels after making a low of 20588 and a high of 20933.40 this week. For this week bank nifty is having the resistance of 20958 and above this level next resistance of 21180 and in down side having the support of 20612 and next support of 20427.

PIVOT LEVELS:

S3	S2	S1	PIVOT	R1	R2	R3
20082	**20427**	**20612**	**20773**	**20958.**	**21180**	**21463**

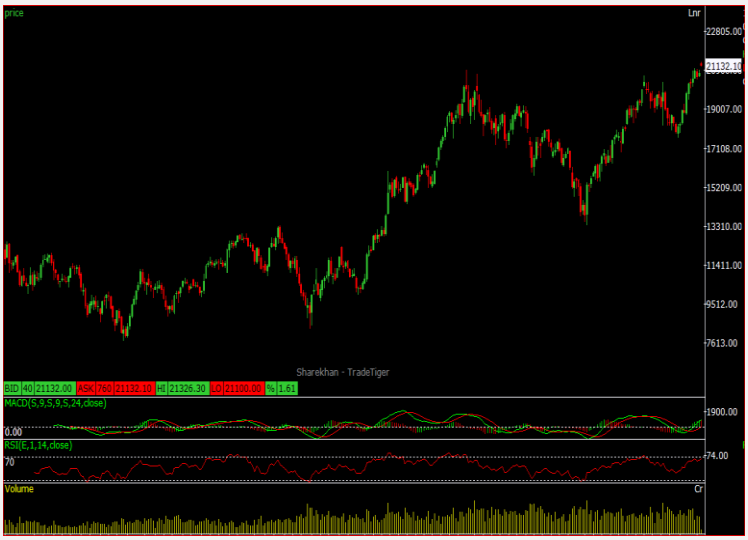

STRATEGY: BULLISH BUY ON DIPS

Investment & trading in securities market is always subjected to market risks, past performance is not a guarantee of future performance.

WEEKLY STOCK FUTURES PICKS

WEEKLY STRATEGY	
L&T FUTURE	BHARATFIN FUTURE
BUY : L & T FUTNR CMP 1560	SELL :BHARATFIN FUTURE NR CMP 815
VIEW: BULLISH	VIEW: BEARISH
TARGET : 1600-1650	TARGET : 780-770
STOP LOSS : 1510	STOP LOSS : 850

PIVOT LEVELS:

S3	S2	S1	PIVOT	R1	R2	R3
1429	**1459**	**1477**	**1490**	**1508**	**1520**	**1550**

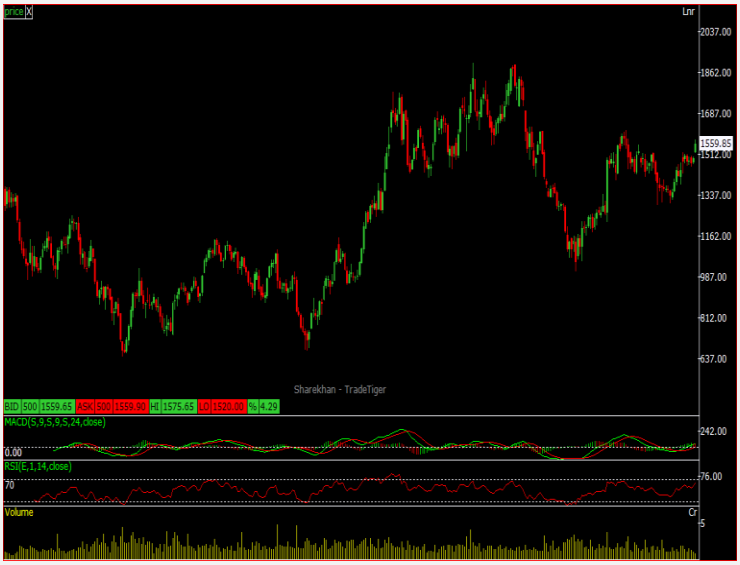

PIVOT LEVELS:

S3	S2	S1	PIVOT	R1	R2	R3
599	709	771	819	881	929	1039

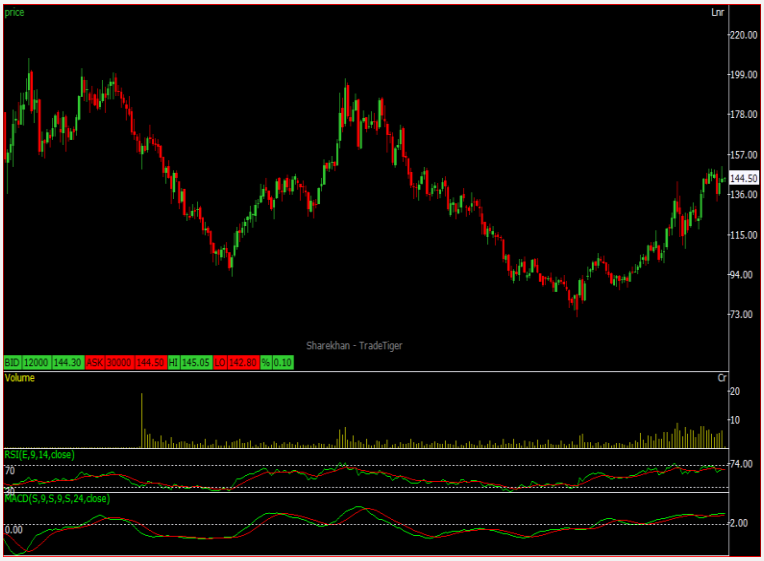

DISCLAIMER

The information and views in this report, our website & all the service we provide are believed to be reliable, but we do not accept any responsibility (or liability) for errors of fact or opinion. Users have the right to choose the product/s that suits them the most.

Use of this Web site in no way constitutes a client/advisor relationship, all information we communicate to you (the subscriber) either through our Web site or other forms of communications, are purely for informational purposes only. We recommend seeking individual investment advice before making any investment, for you are assuming sole liability for your investments. Capital Stars will in no way have discretionary authority over your trading or investment accounts.

We cannot guarantee profits of any kind, nor can we protect you from losses. You assume the entire cost and risk of any trading you choose to undertake. You are completely responsible for making any investment decisions. Capital Stars, its owners, and representatives are not registered as securities broker-dealers with any stock exchange.

Past performance is not a guarantee of future results. No one receiving or accessing our materials should make any investment decision without first consulting a competent financial advisor and conducting his or her own research and due diligence, including carefully reviewing any applicable prospectuses, press releases, reports and other public filings of any investment being considered. None of the information presented should be constructed as an offer to sell or buy any particular investment or product. As always, use your best judgment when investing.

Investment and Trading in Securities Market is always subjected to Market Risk

Capitalstars All rights reserved.